

Order Picker

V08

Capacity 0.7 t, 0.8 t and 1.0 t | Series 4594

Precise pacemaker

- → Available as V08-01 with rigid forks of different length and as V08-02 with supplementary fork lift
- → Lifting platform up to 1.2 meter in height enables order picking on the second shelf level
- → Lift mast control Linde OptiLift ensures smooth lifting movements
- → Linde steering wheel with integrated driving and lifting functions enables optimum vehicle control
- \rightarrow Powerful motor for a top speed of up to 10 km/h







TECHNICAL DATA (According to VDI 2198)

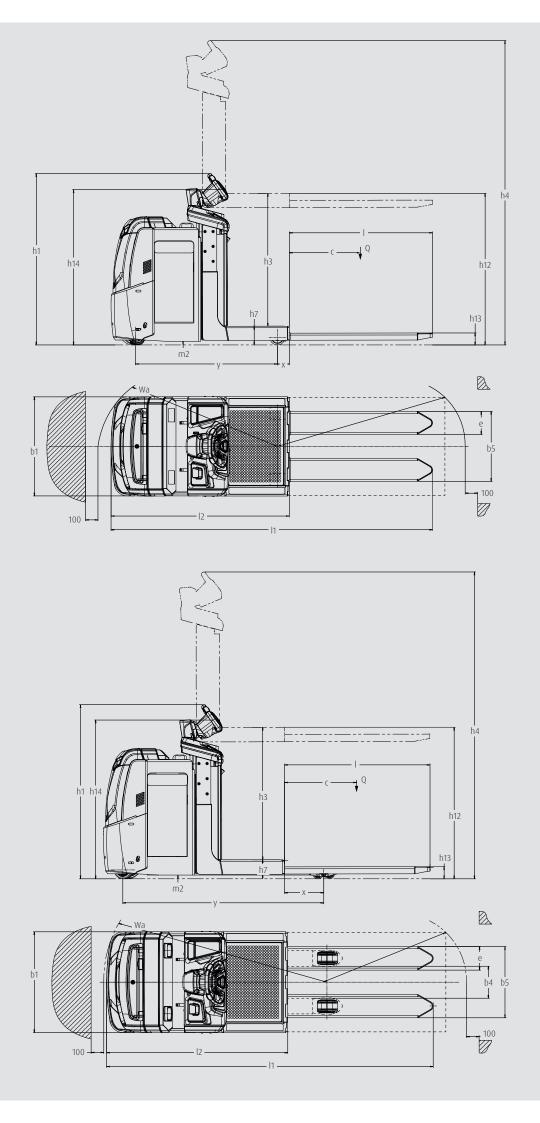
1.1	Manufacturer		Linde	Linde	Linde
1.2	Model		V08-01 0.7 t	V08-01 1.0 t	V08-02
1.2.a	Series		4594	4594	4594
1.3.	Power Unit		Electric	Electric	Electric
1.4	Operation		Stand-on	Stand-on	Stand-on
1.5	Load capacity/Load	Q (t)	0.7	1.0	0.8
1.6	Load centre distance	c (mm)	500	600	500
1.8	Axle centre to fork face	x (mm)	97	309	121
1.9	Wheelbase	y (mm)	1152	1554	1380
2.1	Service weight	(kg)	1264	1266	1576
2.2	Axle load with load, front/rear	(kg)	390/1574	694 / 1572	512/1864
2.3	Axle load without load, front/rear	(kg)	766 / 498	890/376	892/684
3.1	Tyres rubber, SE, pneumatic, polyurethane		Polyurethane	Polyurethane	Polyurethane
3.2	Tyre size, front		230 × 90	230 × 90	230 × 90
3.3	Tyre size, rear		120 × 50	85 × 90	120 × 50
3.4	Additional wheels (dimensions)		100 × 40	150 × 50	100 × 40
3.5	Wheels, number front/rear (x = driven)		1x - 2/4	1x - 1/2	1x - 2/4
3.6	Track width, front	b10 (mm)	552	478	552
3.7	Track width, rear	b11 (mm)	534	378	534
4.2	Height of mast, lowered	h1 (mm)	1381	1381	1381
4.4	Lift	h3 (mm)	1050	1050	1050
4.5	Height of mast, extended	h4 (mm)	2431	2431	2431
4.8	Height of seat/stand on platform	h7 (mm)	145	145	145
4.9	Height drawbar in driving position min./max.	h14 (mm)	1266	1266	1266
4.1	Height of wheel arms	h8 (mm)	80	80	80
4.11	Additional lift	h9 (mm)	-	-	762
4.14	Stand height, elevated with lifting platform	h12 (mm)	1195	1195	
4.15	Forks height, lowered	h13 (mm)	95	95	
4.19	Overall length	l1 (mm)	2582	2582	
4.12	Length to fork face	12 (mm)	1432	1432	
4.21	Overall width	b1 (mm)	800	800	
4.22	Fork dimensions DIN ISO 2331	s/e/I (mm)	57/186/1150	57/186/1150	
4.24	Width of fork carriage	b3 (mm)	-	-	1687 800 ¹⁾ 40/80/1200 ¹⁾ 800 205/733 ¹⁾
4.25	Distance between fork-arms	b5 (mm)	564	564	
4.26	Distance between tolk arms Distance between wheel arms	b4 (mm)	304	253	203/733
4.32	Ground clearance, centre of wheelbase	m2 (mm)	30	30	30
				30	
4.34.1	Aisle width for pallets 1000 x 1200 crossways	Ast (mm)	2806	2010	
4.34.2	Aisle width for pallets 800 x 1200 along forks	Ast (mm)	2902	2919	800 ¹⁾ 40 / 80 / 1200 ¹⁾ 800
4.35	Turning radius Travel speed, with/without load	Wa (mm)	9 / 10 2)	1742 10 / 10 ²⁾	
5.1	, , ,	(km/h)	9/10 ²⁾		
5.1.1	Travel speed, with / without load, backwards	(km/h)	8/8 2)	8/8 2)	
5.2	Lifting speed, with/without load	(m/s)	0.16 / 0.23	0.15/0.23	
5.3	Lowering speed, with/without load	(m/s)	0.34/0.26	0.34/0.26	0.34/0.33 (0.30/0.13)
5.8	Max. greadability with/without load	(%)	5 %/10 % 4	8 %/10 % 4)	7 %/10 % 4
5.9	Acceleration time, with/without load	(s)	5.7/5.2	6.2/5.4	6.2/5.6
5.10	Service brake	//	Electromagnetic	Electromagnetic	Electromagnetic
6.1	Drive motor rating S2 60 min	(kW)	2.3	2.3	2.3
6.2	Lift motor rating at S3	(kW)	2.2/6 %	2.2 / 6 %	2.2/6 %
6.3	Battery according to DIN 43531/35/36 A. B. C. no	4 4 4 4	no	no	no
6.4	Battery voltage/nominal capacity K5	(V/Ah)	24/345 - 375	24/345 - 375	24/400 - 500
6.5	Battery weight (± 5 %)	(kg)	295	295	377
6.6	Energy consumption according to VDI cycle normalized	(kWh/h)	0.34	0.45	0.66
6.7	Turnover output according to VDI cycle	(t/h)	48	71	53
6.8	Consumption according to turnover output	(kWh/h)	1.1	1.6	1.0
8.1	Type of drive control		AC control	AC control	AC control
10.7	Noise level at operator's ear	dB (A)	< 70	< 70	< 70

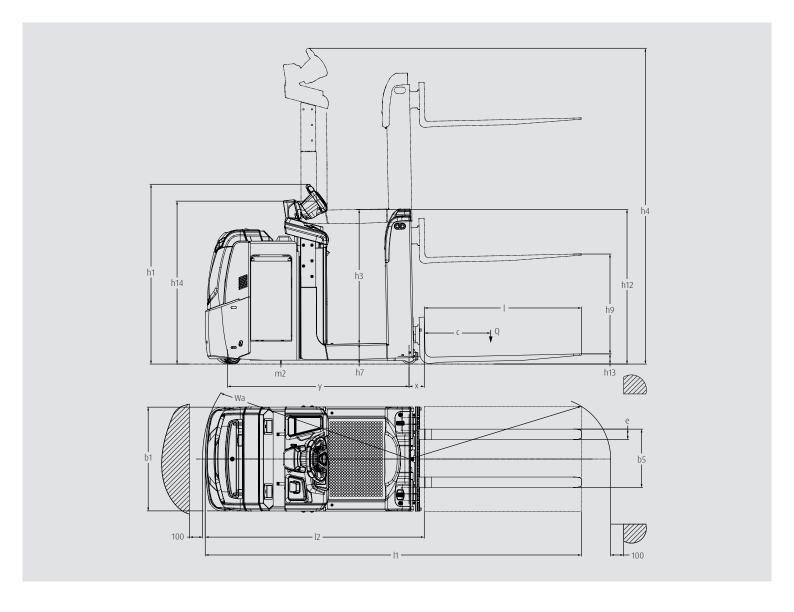
¹⁾ with adjustable forks standard; for platform with fixed forks h13 = 65 mm; s/e/l = 60/180/1150 mm; b3 = 700 mm; b5 = 560 mm

²⁾ up to a platform height of 300 mm from the floor

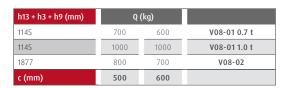
³⁾ in brackets: (forks speed)

⁴⁾ on rounded edge slope; geometric limit on unrounded edge slope is 7 %





LOAD CAPACITY



h13: Forks height, lowered

h9: Additional lift

h3: Lift

c: Load center

Q: Load capacity

STANDARD AND OPTIONAL EQUIPMENT

	Model/Equipment	V08-01 (0.7 t)	V08-01 (1 t)	V08- (0.8
Front	anti-collision guard, rubber - low position	(on c)	0	(0.0
	anti-collision steel guard - high position	0	0	0
	anti-collision steel guard high position with low rubber protection	0	0	0
	anti-collision steel quard - fully rounded	0	0	
_	BlueSpot™- optical warning signal for pedestrians and drivers		0	
	LED lights	0	0	
	natic speed reduction when cornering		•	
_	eet protection	_		
	al platform sideguards			
Auxilia	ary support frame		0	_
Key sv	witch	_ •	•	
Log in	PIN code	0	0	
CAN b	ous technology	•	•	
Linde	connect	0	0	C
ac: ac	cess control PIN	0	0	
	cess control RFID	0	0	
_	Transmission Wifi		0	
	Transmission Online	0	0	
_				
	ash detection	0	0	
	age analysis	0	0	
	poth USB Stick	0	0	
	ouble codes	0	0	
Inchin	ng control (forward only or forward/backward)	_		
Inchin Low s Platfo OptiLi	peed supplementary lift low	_	_	
Platfo	rm soft landing	0	0	(
OptiLi	ft® system for rising platform	•	•	
Lift co	ontrol buttons (up and down, located on both sides of the backrest)	_	_	
Coldst	tore -35 °C (in/out)	0	0	
Heigh	t adjustable Linde steering wheel	0	0	
Knee	protection	0	0	
Multif	function coloured display hour meter, maintenance indication, battery discharge indicator and internal fault code indication	_	•	
Safe o	operator compartment with cushioned platform mat	0	0	
	roundly-shaped backrest		_	
	accessory bar	0	0	
_	picking shelf (50 kg)	0	0	
	ort clipboard and scanner	0	0	
_	ort data terminal and power supply cable 24 V	0		
	shrink wrap holder		O	
Bottle	e compartments below rear backrest			
Forks	dimensions 560/1150/60 mm	•	•	-
	dimensions $40 \times 80 \times 1200$ mm, similar to ISO (more options available)	_	_	•
Drive	wheel polyurethane	•	•	
Drive	wheel cushion rubber, non marking and wet grip	0	0	
Single	e load wheels polyurethane	_	•	-
	Pload wheels polyurethane (splitted)	_	_	
_	rm load wheels polyurethane (greaseable)	_	0	-
_	e castor wheel polyurethane			_
	em castor wheels polyurethane	_	0	_
_	e castor wheel polyurethane			
_				
	em greased castor wheels polyurethane		0	
	r assisted steering	_ •	•	
	V AC motor (maintenance free)			
Electr	omagnetic braking system	_ •	•	
Batter	ry compartment, lateral change 3 PZS (345 Ah/375 Ah)	0	0	-
Ratter	ry compartment, lateral change 4 PzS (400 Ah/500 Ah), incl. ergonomic lever and metal rollers	0	0	
Dutter	and the second s			
Batter	ry compartment, Li-10N battery 4.5 kWh (205 Ah)/9.0 kWh (410 Ah) incl. side plug for opportunity charging	0	0	
Batter	ry compartment, Li-ION battery 4.5 kWh (205 Ah)/ 9.0 kWh (410 Ah) incl. side plug for opportunity charging Acid on-board charger 60 Ah (Li-ION on-board charger 35 Ah available upon request)	0	0	

CHARACTERISTICS



Optional lateral sideguards

Safety

- → Raised outer edge of the driver's platform protects the driver from missteps
- → Strong bumpers provide protection in the event of minor collisions
- → LED headlights and Linde BlueSpot™ improve vehicle visibility
- → Driver platform functions completely as dead man's switch
- → Additional side rails on the V08-02 protect against falls



Comfortable operator compartment

Ergonomics

- → Height-adjustable Linde steering wheel for a back-friendly working position
- → Spacious entrance and low step height make it easier to enter and leave the vehicle
- → Spring-loaded driver's platform absorbs vibrations and shocks
- → Spacious storage compartments for work materials and personal belongings
- → Additional brackets assist the driver in their work



Intuitive Linde steering wheel

Handling

- → Lifting platform up to 1.2 meters in height for effortless access to the second shelf level
- → Lift mast control Linde OptiLift enables smooth, vibration-free lifting movements
- → Powerful motor provides a top speed of up to 10 km/h
- → Self-centering power steering keeps the vehicle on a straight track
- → Important driving functions are directly integrated into the Linde steering wheel
- → V08-02's pedestrian function allows the vehicle to be maneuvered from the outside



Robust chassis construction

Service

- → Strong bumpers protect the chassis in the event of a collision
- → Low-maintenance design ensures high vehicle availability
- → Non-contact sensors rarely need to be replaced
- → CAN bus connection ensures simple service processes
- → Important vehicle components are easily accessible

Presented by:

Subject to modification in the interest of progress. Illustrations and technical details could include options and not binding for actual constructions. All dimensions subject to usual tolerances.



Linde Material Handling GmbH

Carl-von-Linde-Platz | 63743 Aschaffenburg | Germany Phone + 49 6021 99 0 | Fax + 49 6021 99 1570 www.linde-mh.com | info@linde-mh.com

Printed in Germany | 133.e.0,5.0520.IndC.se